


GEO MET RICA

 \sim









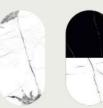
INDEX

 \sim









108

NERO

MARQUINA

138


CRUNCH



110

ALPINE

WHITE



112

SIMON

NATURAL



114

CLARION

NATURAL

144

POLAR ICE

FELSITE



118

PORTORO

BLACK





122

FOREST

GREEN





126

NATURAL

ST CLASSIC ONYX ARTIS ATLANTA



130

GOLDEN

WAVES





134 MAX WHITE IMPERA



136

CANVAS

106

ICEBERG

WHITE







140

CUTO

170



142

SAINT

LAURENT





146

NATURAL

FOSSIL

116

CORTONA

BLUE



148

VOLGA

150

180

VICTORIA







128





162 ITALINA





166

BLACK

PANDA



ST STELLA TERRAZO

168



OBSIDIAN





MOSS



182

WAVE



184

NOVER

WHITE

186

ELMAS



190 LAYLIN WOOD NATURAL

9\

120

ARMANI

сносо

ST GREEK COLONIAL

152

BIANCO

124

CORAL

154 AURA

156 DALAS BEIGE

MARMOL

158

188

160

PISTAN ARMANI BLUE

132

VARIED SIZE OPTIONS

 \sim

PORCELAIN TILES

30 X 60 CM (12" X 24") 60 X 60 CM (24" X 24") 60 X 120 CM (24" X 48") 20 X 120 CM (8" X 48") 80 X 80 CM (32" X 32") 80 X 160 CM (32" X 64") 120 X 120 CM (48" X 48") 120 X 240 CM (48" X 96")

MOSAIC TILES

30 X 30 CM (12" X 12") SQUARE 30 X 30 CM (12" X 12") HEXAGON









Our commitment to caring for the environment has led us to reduce resin content for the creation of the panels, as we substituted part of its composition with alumina trihydrate. the main component of TOUCH OF MOSAIC. Thus. we use raw materials of mineral origin, giving our panels mechanical and flame retardant properties, GEOMETRICA is made up of components of mineral origin. mixed with resin, offering durability and fire resistance: inorganic mineral pigments which provide a natural aesthetic appearance: and fibreglass. giving the material toughness and flexibility.



IDEAL FORMAT The ideal size that can be installed in all types of big and small places.



The myth of large-sized tiles being difficult to install, now super easy to handle and install.

VARIOUS APPLICATION

 \sim







LIVING Stylistically versatile and timeless



BATHROOM

Waterproof, mould-proof, hygienic; environmentally-friendly KITCHEN Can be fully sanitised, resistant to stains and dirt





BOUTIQUE Original aesthetics with character, style and beauty that stand the test of time


THE DIFFERENCE IS PATENTLY OBVIOUS

 \sim

The various potential uses of porcelain stoneware surfaces require increasingly adequate technical solutions. This is the reason why GEOMETRICA series is developed.







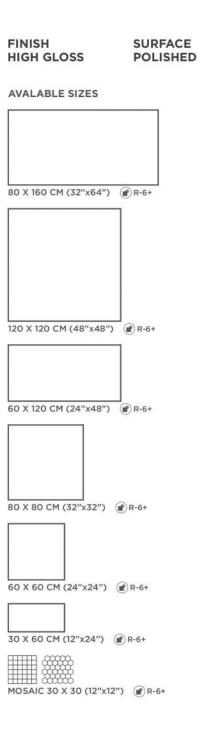











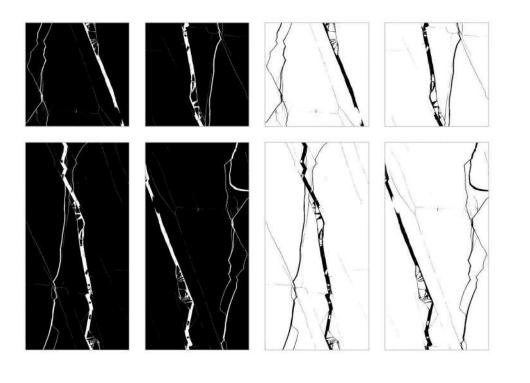


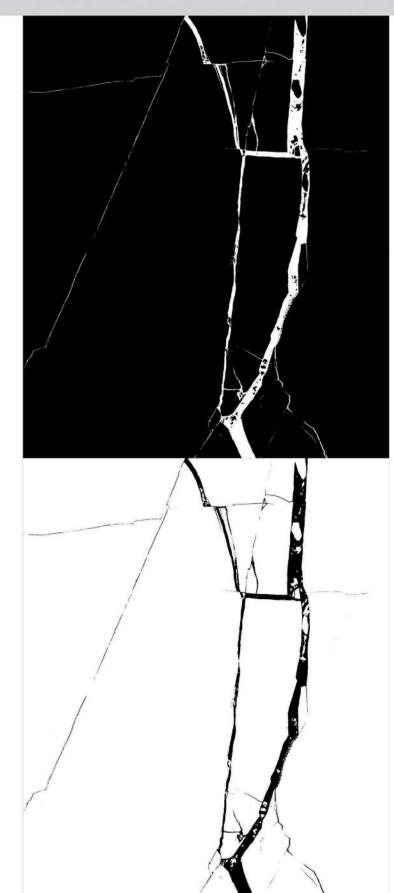


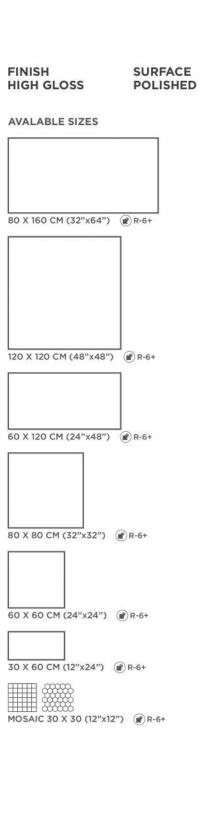


SPAIDER BLACK















BELGIUM STONE \sim






FINISH HIGH GLOSS	SURFACE POLISHED
AVALABLE SIZES	
80 X 160 CM (32"x64")	(#) R-6+
120 X 120 CM (48"x48")	R-6+
60 X 120 CM (24"x48")	
	. Rot
80 X 80 CM (32"x32") (🕐 R-6+
60 X 60 CM (24"x24") (🕐 R-6+
	(T)
30 X 60 CM (12"x24")	R-6+
MOSAIC 30 X 30 (12"x12") 🕡 R-6+



$\underset{\sim}{\text{REPLICA BLUE}}$







FINISH HIGH GLOSS	SURFACE POLISHED
AVALABLE SIZES	
80 X 160 CM (32"x64")	
80 X 160 CM (32 X64)	/R-6+
120 X 120 CM (48"x48")	R-6+
60 X 120 CM (24"x48")) R-6+
80 X 80 CM (32"x32")	R-6+
60 X 60 CM (24"x24")	R-6+
30 X 60 CM (12"x24")	R -6+
MOSAIC 30 X 30 (12"x12")	🕡 R-6+





$\underset{\sim}{\text{STATUARIO REGAL GOLD}}$





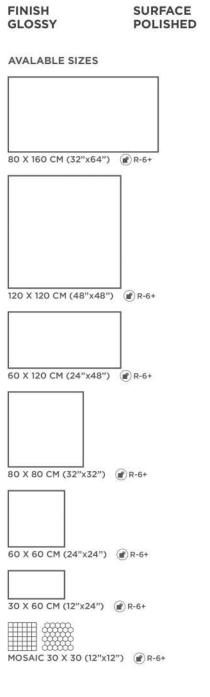




$\underset{\sim}{\overset{\text{Calcatta Gold}}{\sim}}$




















ALASKA BRONZE \sim

ALASKA GOLD \sim

ALASKA COPPER \sim
























FINISH GLOSSY	SURFACE POLISHED
AVALABLE SIZES	
80 X 160 CM (32"x64") (€ R-6+
120 X 120 CM (48"x48")	€ R-6+
60 X 120 CM (24"x48")	€) R-6+
80 X 80 CM (32"x32"))R-6+
60 X 60 CM (24"x24")	R-6+
30 X 60 CM (12"x24"))R-6+
MOSAIC 30 X 30 (12"x12")) @R-6+










ONYX BRILLIANT SILVER

ONYX BRILLIANT GOLD





FINISH SURFACE GLOSSY POLISHED AVALABLE SIZES 80 X 160 CM (32"x64") @R-6+ 120 X 120 CM (48"x48") (R-6+ 60 X 120 CM (24"x48") @ R-6+ 80 X 80 CM (32"x32") @R-6+ 60 X 60 CM (24"x24") @R-6+ 30 X 60 CM (12"x24") @R-6+ MOSAIC 30 X 30 (12"x12") @R-6+












ONYX RIMINI NATURAL \sim





POLISHED 80 X 160 CM (32"x64") @R-6+ 120 X 120 CM (48"x48") (R-6+ 60 X 120 CM (24"x48") @R-6+

SURFACE

30 X 60 CM (12"x24") () R-6+



44



ONYX CASTANO SILVER







FINISH SURFACE GLOSSY POLISHED AVALABLE SIZES 80 X 160 CM (32"x64") @R-6+ 120 X 120 CM (48"x48") @R-6+ 60 X 120 CM (24"x48") @R-6+ 80 X 80 CM (32"x32") @R-6+ 60 X 60 CM (24"x24") @R-6+ 30 X 60 CM (12"x24") @ R-6+ MOSAIC 30 X 30 (12"x12") @R-6+





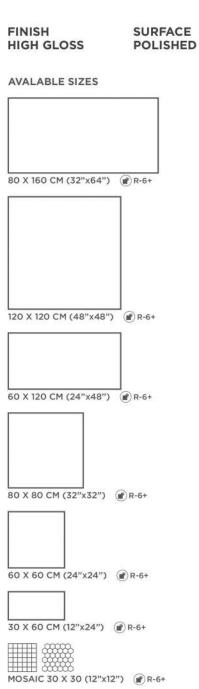




PLASMA











MARINA





FINISH SURFACE HIGH GLOSS POLISHED AVALABLE SIZES 80 X 160 CM (32"x64") @R-6+ 120 X 120 CM (48"x48") @R-6+ 60 X 120 CM (24"x48") @ R-6+ 80 X 80 CM (32"x32") @R-6+ 60 X 60 CM (24"x24") @R-6+ 30 X 60 CM (12"x24") (R-6+ MOSAIC 30 X 30 (12"x12") @R-6+

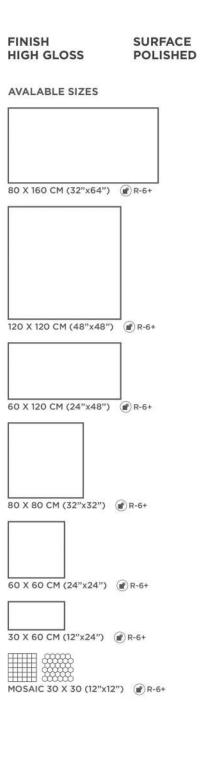
















THUNDER NATURAL \sim

THUNDER AQUA \sim

THUNDER BLACK \sim





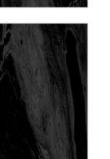




58\





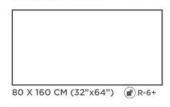




FINISH HIGH GLOSS

SURFACE POLISHED

AVALABLE SIZES



120 X 120 CM (48"x48") @R-6+

60 X 120 CM (24"x48") @R-6+




80 X 80 CM (32"x32") @R-6+

60 X 60 CM (24"x24") @ R-6+

30 X 60 CM (12"x24") @ R-6+


MOSAIC 30 X 30 (12"x12") @ R-6+

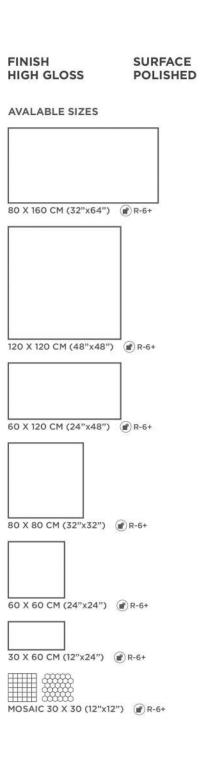




BONANZA











BOSTON BRONZE \sim









62\




FINISH GLOSSY	SURFACE POLISHED
AVALABLE SIZES	
80 X 160 CM (32"x64")	@ R-6+
120 X 120 CM (48"x48") R-6+	
60 X 120 CM (24"x48")	
80 X 80 CM (32"x32") (R-6+	
60 X 60 CM (24"x24") (R-6+ 30 X 60 CM (12"x24") (R-6+ MOSAIC 30 X 30 (12"x12") (R-6+	
MOSAIC 30 X 30 (12"x12") @R-6+	

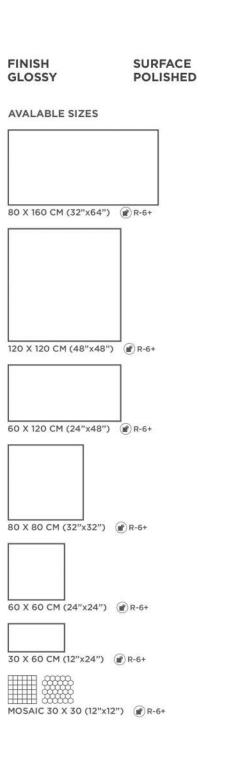

















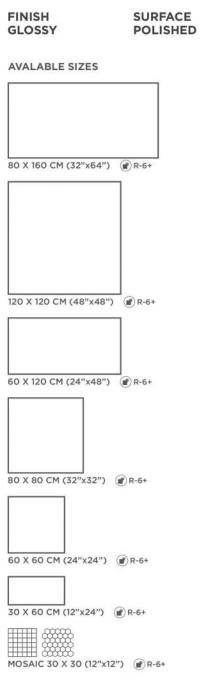
BERNINI COPPER BERNINI GOLD 









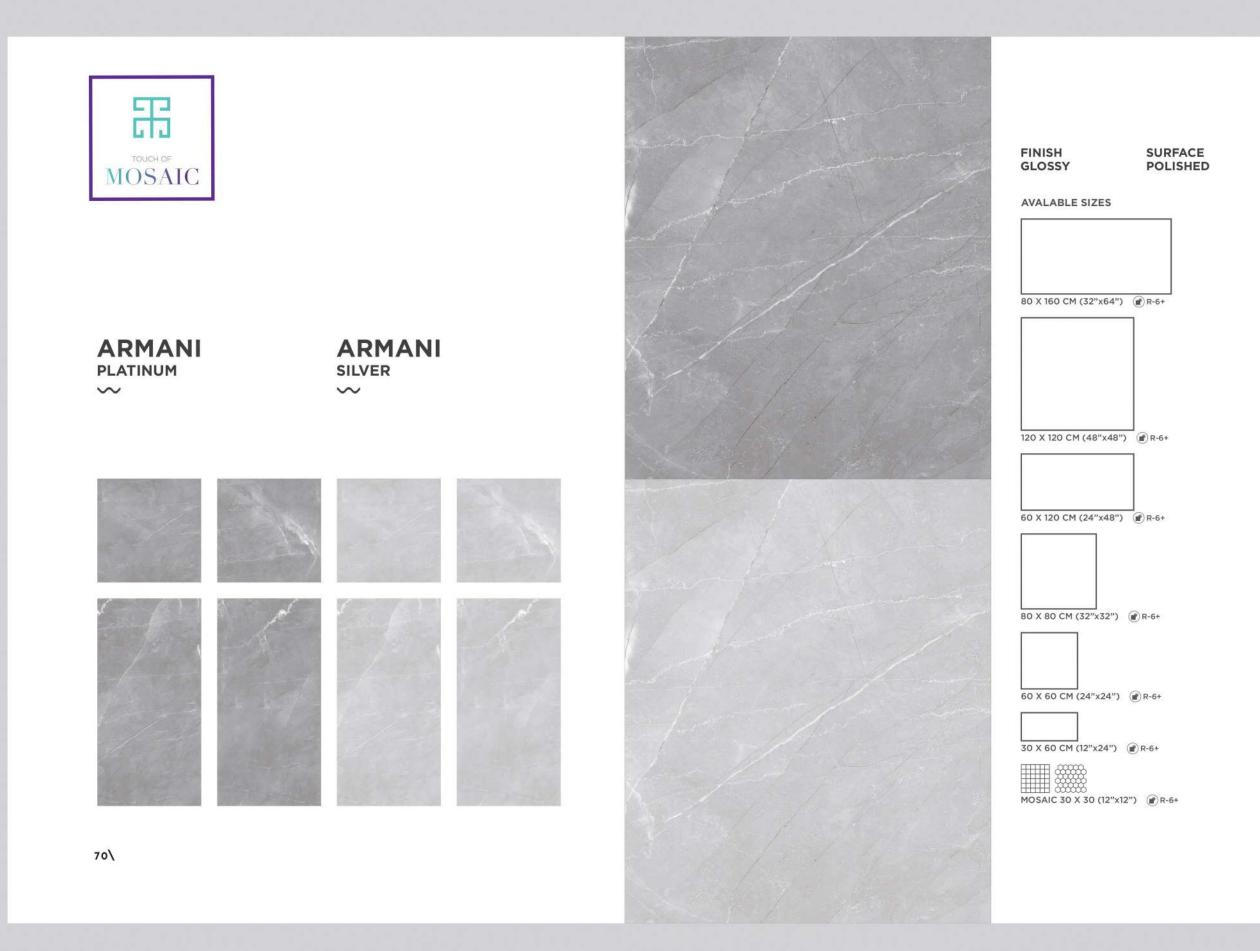














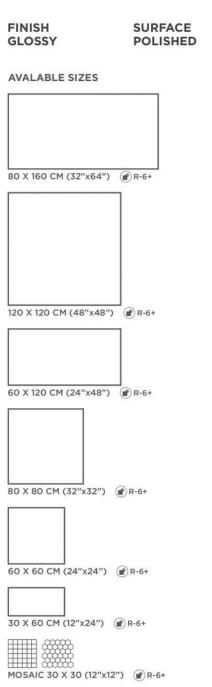


BERLIM BRONZE









72\






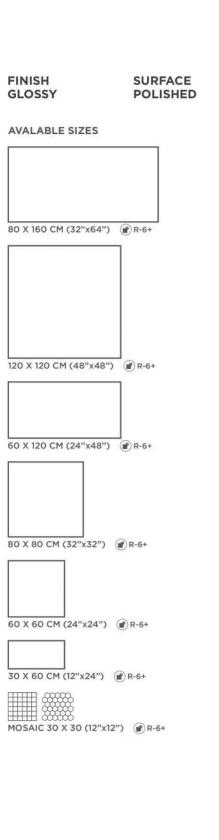
BEMONT BRONZE 














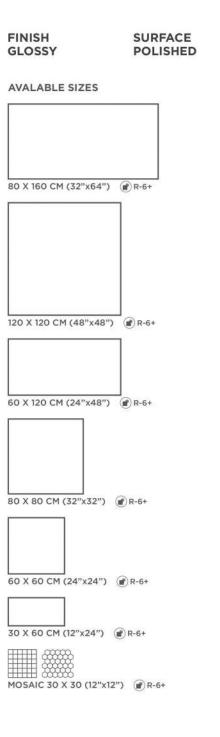


MARLIN COPPER

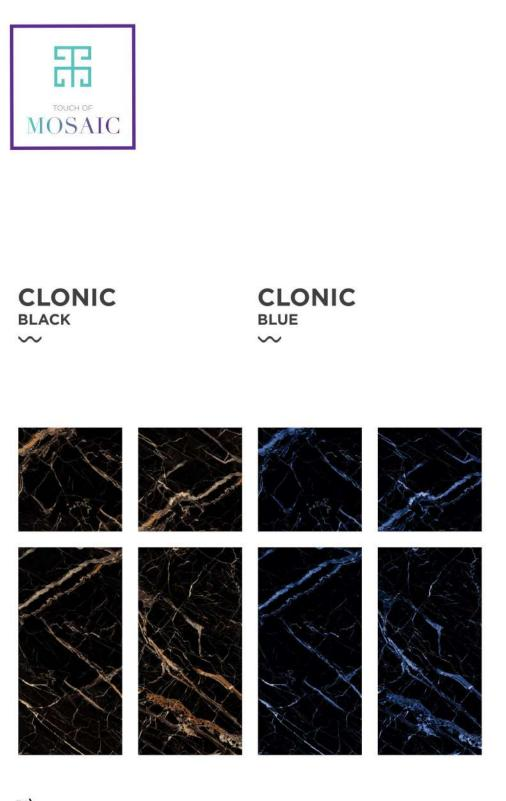





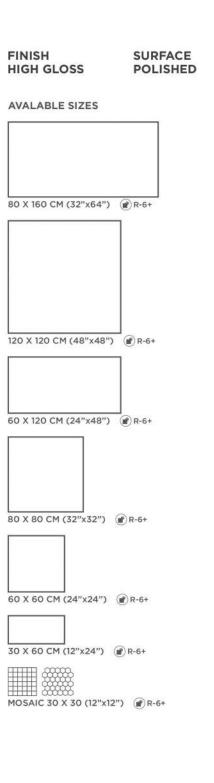














78\

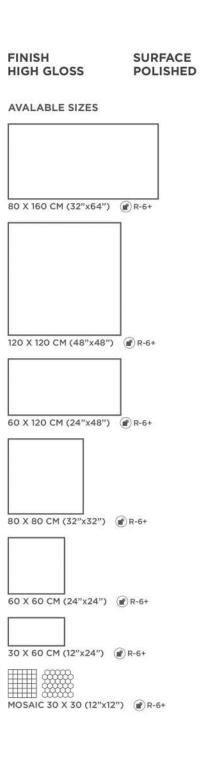




ONYX SILK GREEN













LUXURY ONYX BLUE






FINISH SURFACE HIGH GLOSS POLISHED AVALABLE SIZES 80 X 160 CM (32"x64") @R-6+ 120 X 120 CM (48"x48") @R-6+ 60 X 120 CM (24"x48") @ R-6+ 80 X 80 CM (32"x32") @R-6+ 60 X 60 CM (24"x24") @R-6+ 30 X 60 CM (12"x24") (R-6+ MOSAIC 30 X 30 (12"x12") @R-6+

82\





VOLCANO





	SURFACE POLISHED
AVALABLE SIZES	
80 X 160 CM (32"x64")	R-6+
120 X 120 CM (48"x48")) R-6+
60 X 120 CM (24"x48") @	R-6+
80 X 80 CM (32"x32") @ R	!-6+
60 X 60 CM (24"x24") @F	₹-6+
30 X 60 CM (12"x24") @ R	-6+
MOSAIC 30 X 30 (12"x12")	€ R-6+

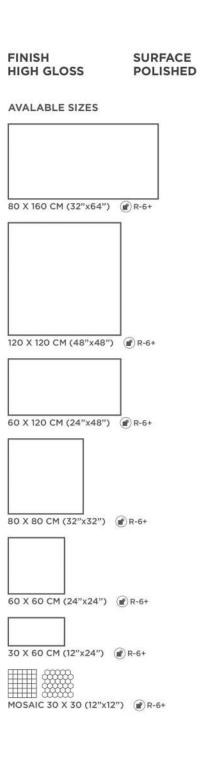




ADONIS





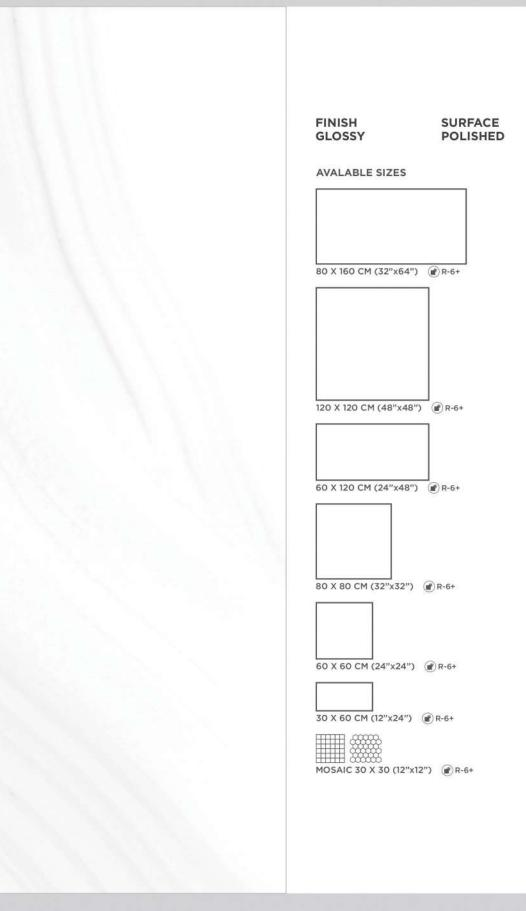






ONYX ODESSA SILVER







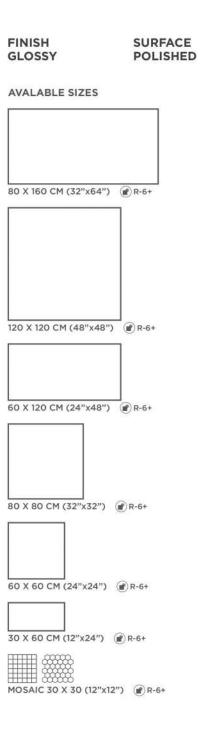


ONYX HERMAN SILVER















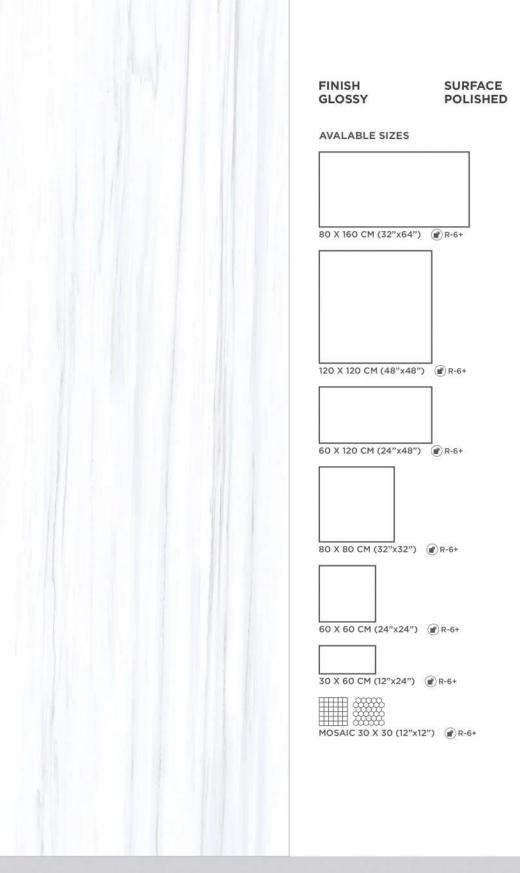




















PIETRA CLASSIC BRONZE PIETRA CLASSIC COPPER PIETRA CLASSIC GOLD













FINISH SURFACE GLOSSY POLISHED AVALABLE SIZES 80 X 160 CM (32"x64") @R-6+ 120 X 120 CM (48"x48") @R-6+ 60 X 120 CM (24"x48") @ R-6+ 80 X 80 CM (32"x32") @R-6+ 60 X 60 CM (24"x24") @ R-6+ 30 X 60 CM (12"x24") () R-6+ MOSAIC 30 X 30 (12"x12") @ R-6+

98\




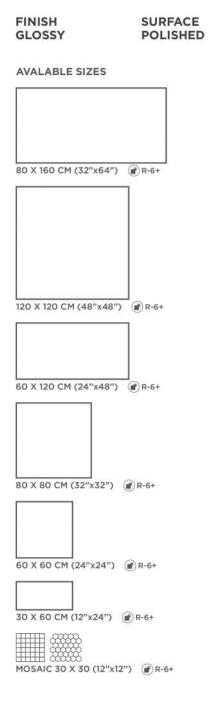


PIETRA CLASSIC PLATINUM




















NERO VOLCANO \sim





NISH IGH GLOSS	SURFACE POLISHED
ALABLE SIZES	
X 160 CM (32"x64")	@ R-6+
	1
0 X 120 CM (48"x48")	() R-6+
X 120 CM (24"x48")	
X 80 CM (32"x32")	🕐 R-6+
X 60 CM (24"x24")	🕐 R-6+
X 60 CM (12"x24")	
DSAIC 30 X 30 (12"x12	") 🕡 R-6+











NERO MARQUINA BLACK \sim








SURFACE


POLISHED

108

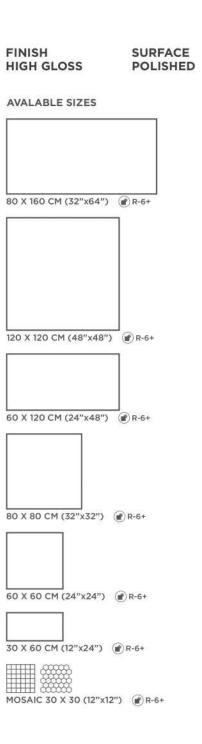




ALPINE WHITE \sim












SIMON NATURAL

 \sim





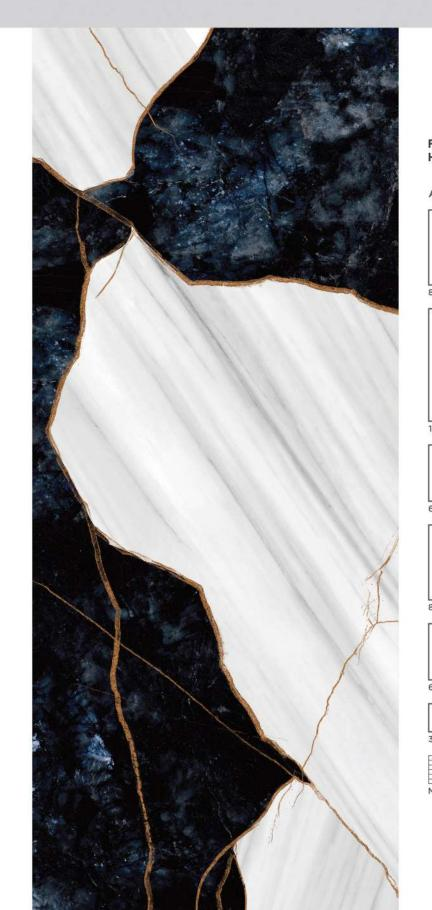


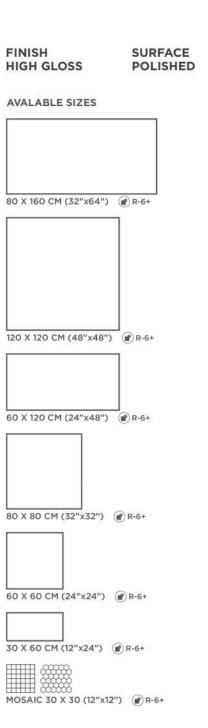




CLARION NATURAL \sim











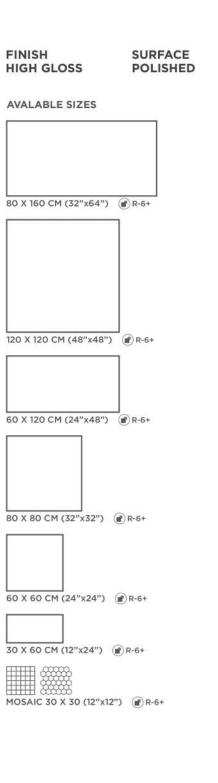


CORTONA BLUE

 \sim





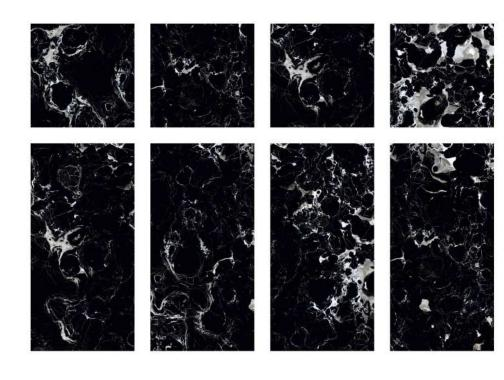


116\





$\underset{\sim}{\text{SILVER PORTORO}}$





FINISH SURFACE POLISHED HIGH GLOSS AVALABLE SIZES 80 X 160 CM (32"x64") @ R-6+ 120 X 120 CM (48"x48") R-6+ 60 X 120 CM (24"x48") (R-6+ 80 X 80 CM (32"x32") (R-6+ 60 X 60 CM (24"x24") (R-6+ 30 X 60 CM (12"x24") (R-6+ MOSAIC 30 X 30 (12"x12") (R-6+






ARMANI CHOCO

 \sim






FINISH HIGH GLOSS	SURFACE POLISHED
AVALABLE SIZES	
80 X 160 CM (32"x64")	🕐 R-6+
120 X 120 CM (48"x48")	@ R-6+
60 X 120 CM (24"x48")	
80 X 80 CM (32"x32"))R-6+
60 X 60 CM (24"x24") (€ R-6+
30 X 60 CM (12"x24")	P-6+
MOSAIC 30 X 30 (12"x12")	






FOREST GREEN

 \sim





FINISH HIGH GLOSS	SURFACE POLISHED
AVALABLE SIZES	
80 X 160 CM (32"x64")	R-6+
120 X 120 CM (48"x48") (60 X 120 CM (24"x48") (
80 X 80 CM (32"x32") (2	
60 X 60 CM (24"x24") @	
30 X 60 CM (12"x24") (*) 30 X 60 CM (12"x24") (*) 30 X 60 CM (12"x12") 30 X 60 CM (12"x12")	







ONYX ARTIS NATURAL





FINISH GLOSSY	SURFACE POLISHED
AVALABLE SIZES	
80 X 160 CM (32"x64")	🕐 R-6+
120 X 120 CM (48"x48")	€ R-6+
60 X 120 CM (24"x48")	€ R-6+
80 X 80 CM (32"x32") (R-6+
60 X 60 CM (24"x24") (j	R-6+
	n an
30 X 60 CM (12"x24")	R-6+
MOSAIC 30 X 30 (12"x12") 🕜 R-6+






ATLANTA	ATLANTA	ATLANTA	ATLANTA
COFFEE	COFFEE	GREY	GREY
(HG)	LIGHT	(HG)	LIGHT
\sim	\sim	\sim	\sim





IISH DSSY	SURFACE POLISHED
LABLE SIZES	
160 CM (32"x64")	🕐 R-6+
X 120 CM (48"x48")	🕐 R-6+
(120 CM (24"x48") (
60 CM (24"x24")	R-6+
60 CM (12"x24")	

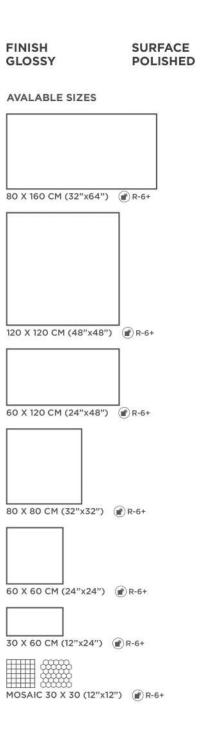




$\underset{\sim}{\text{GOLDEN WAVES}}$







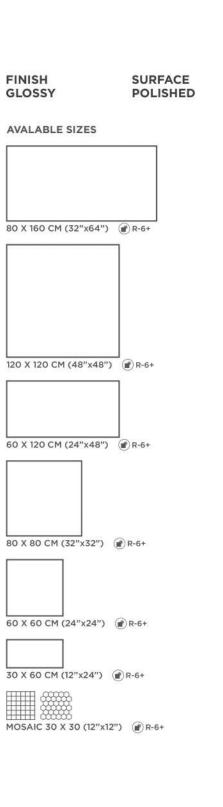




$\overset{\rm MAX}{\sim} {\rm WHITE}$












IMPERA CAFÉ

IMPERA BROWN





FINISH GLOSSY	SURFACE POLISHED
AVALABLE SIZES	
80 X 160 CM (32"x64")	R-6+
	() (****
120 X 120 CM (48"x48")	@ R-6+
60 X 120 CM (24"x48")	() R-6+
80 X 80 CM (32"x32") (R-6+
60 X 60 CM (24"x24") (#	0.6+
30 X 60 CM (12"x24")	
MOSAIC 30 X 30 (12"x12")) (R-6+














FINISH HIGH GLOSS	SURFACE POLISHED
AVALABLE SIZES	
80 X 160 CM (32"x64")	@ R-6+
120 X 120 CM (48"x48")	() R-6+
	1
60 X 120 CM (24"x48")	Ana
50 X 120 CM (24 X46)	R-OT
80 X 80 CM (32"x32") (€ R-6+
60 X 60 CM (24"x24")	🕐 R-6+
30 X 60 CM (12"x24") (R-6+
MOSAIC 30 X 30 (12"x12") @R-6+



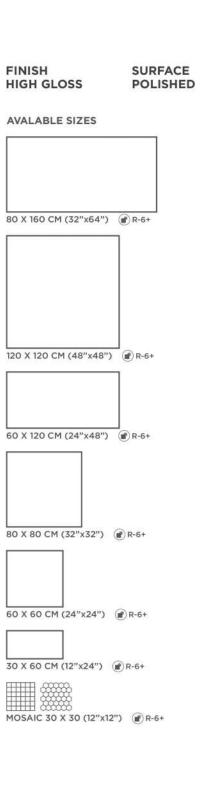


 \sim

 \sim













SAINT LAURENT

 \sim
















FINISH HIGH GLOSS	SURFACE POLISHED
AVALABLE SIZES	
80 X 160 CM (32"x64")	@ R-6+
]
120 X 120 CM (48"x48")	
	
60 X 120 CM (24"×48")	
80 X 80 CM (32"x32")	🕐 R-6+



60 X 60 CM (24"x24") @ R-6+

30 X 60 CM (12"x24") @R-6+









FOSSIL NATURAL

 \sim







FINISH SURFACE HIGH GLOSS POLISHED AVALABLE SIZES 80 X 160 CM (32"x64") @ R-6+ 120 X 120 CM (48"x48") R-6+ 60 X 120 CM (24"x48") @ R-6+ 80 X 80 CM (32"x32") @ R-6+ 60 X 60 CM (24"x24") (R-6+ 30 X 60 CM (12"x24") (R-6+ MOSAIC 30 X 30 (12"x12") @R-6+






VOLGA	VOLGA	VOLGA	VOLGA
BLUE	BLACK	GREEN	ORANGE
\sim	\sim	\sim	\sim







FINISH HIGH GLOSS	SURFACE POLISHED
AVALABLE SIZES	
80 X 160 CM (32"x64")	R-6+
120 X 120 CM (48"x48") (#) R-6+
60 X 120 CM (24"x48") @	R-6+
80 X 80 CM (32"x32")	2-6+
60 X 60 CM (24"x24")	R-6+
30 X 60 CM (12"x24") @ F	-6+
MOSAIC 30 X 30 (12"x12")	🕐 R-6+

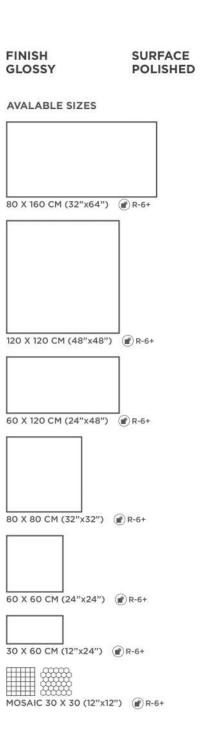





$\underset{\sim}{\mathsf{STATUARIO}} \mathsf{GREEK}$













$\underset{\sim}{\mathsf{COLONIAL BIANCO}}$





SURFACE POLISHED FINISH GLOSSY AVALABLE SIZES 80 X 160 CM (32"x64") @R-6+ 120 X 120 CM (48"x48") R-6+ 60 X 120 CM (24"x48") (R-6+ 80 X 80 CM (32"x32") @ R-6+ 60 X 60 CM (24"x24") (R-6+ 30 X 60 CM (12"x24") (R-6+ MOSAIC 30 X 30 (12"x12") @R-6+





AURA AZUL





FINISH GLOSSY	SURFACE POLISHED
AVALABLE SIZES	
80 X 160 CM (32"x64")	@R-6+
120 X 120 CM (48"x48")	🕐 R-6+
60 X 120 CM (24"x48")) () R-6+
80 X 80 CM (32"x32") (🕑 R-6+
60 X 60 CM (24"x24") (€ R-6+
30 X 60 CM (12"x24") (R-6+
MOSAIC 30 X 30 (12"x12"	') @R-6+

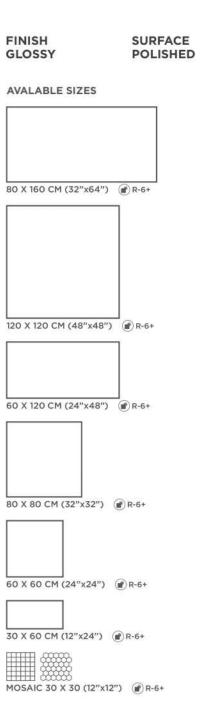





$\overset{\text{DALAS BEIGE}}{\sim}$







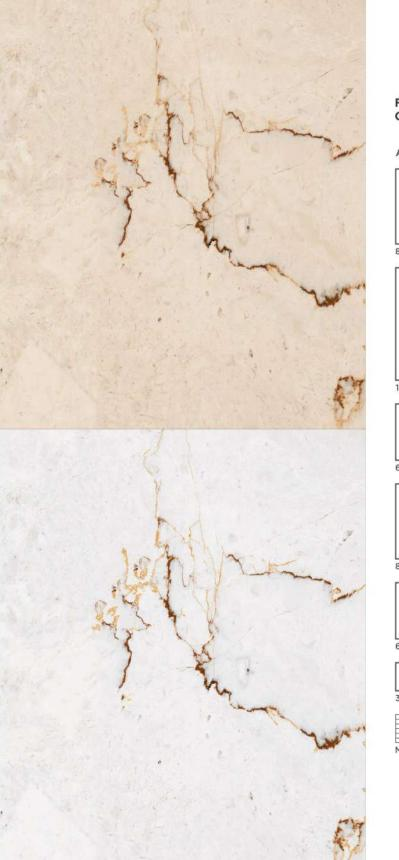


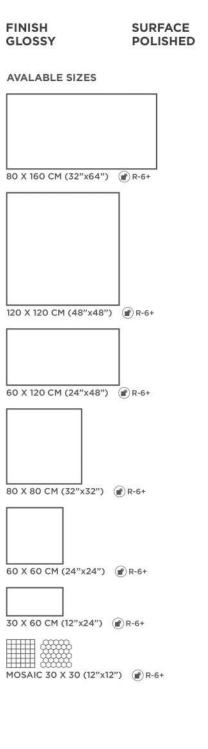


MARMOL LATTE

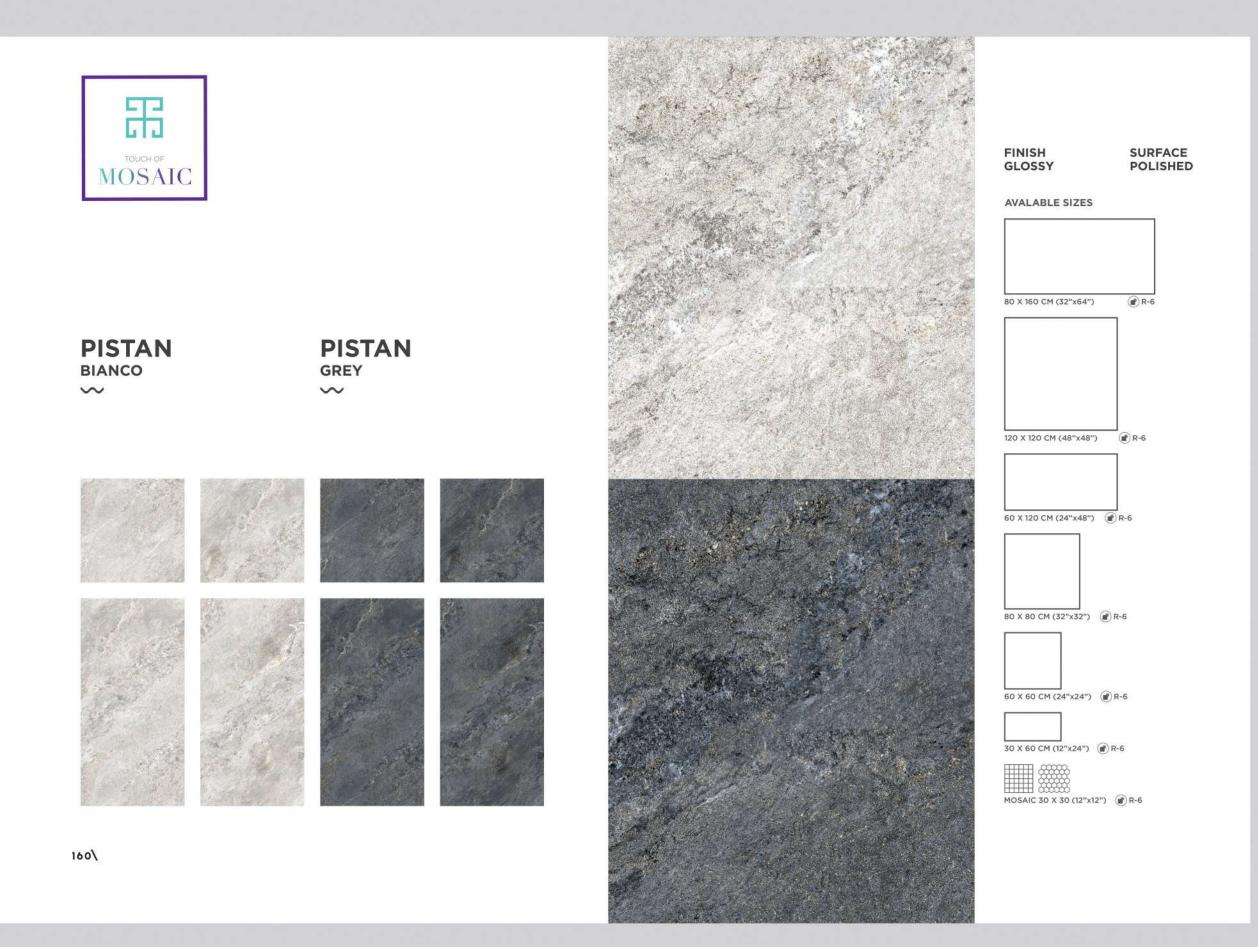



















ITALINA ARMANI BLUE ITALINA ARMANI GOLD





FINISH HIGH GLOSS	SURFACE POLISHED
AVALABLE SIZES	
80 X 160 CM (32"x64")	🕐 R-6+
120 X 120 CM (48"x48")	🕜 R-6+
60 X 120 CM (24"x48")	€ R-6+
80 X 80 CM (32"x32") () R-6+
60 X 60 CM (24"x24") () R-6+
30 X 60 CM (12"x24"))R-6+
MOSAIC 30 X 30 (12"x12")) 🕡 R-6+




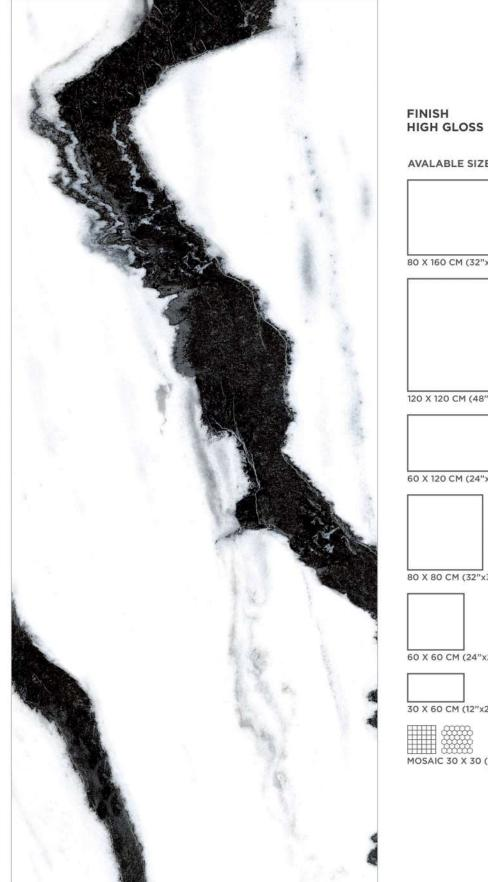


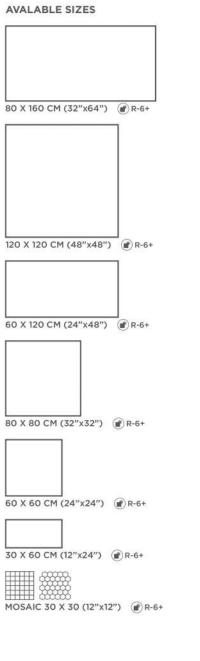




$\underset{\sim}{\text{BLACK PANDA}}$







SURFACE

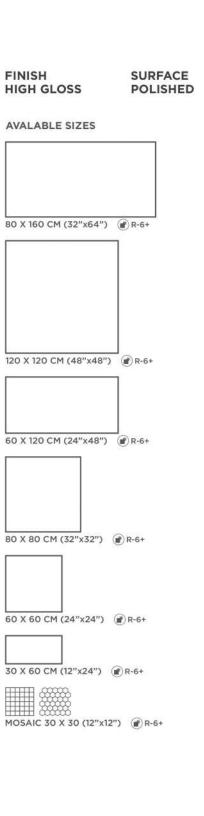
POLISHED



STATUARIO STELLA \sim

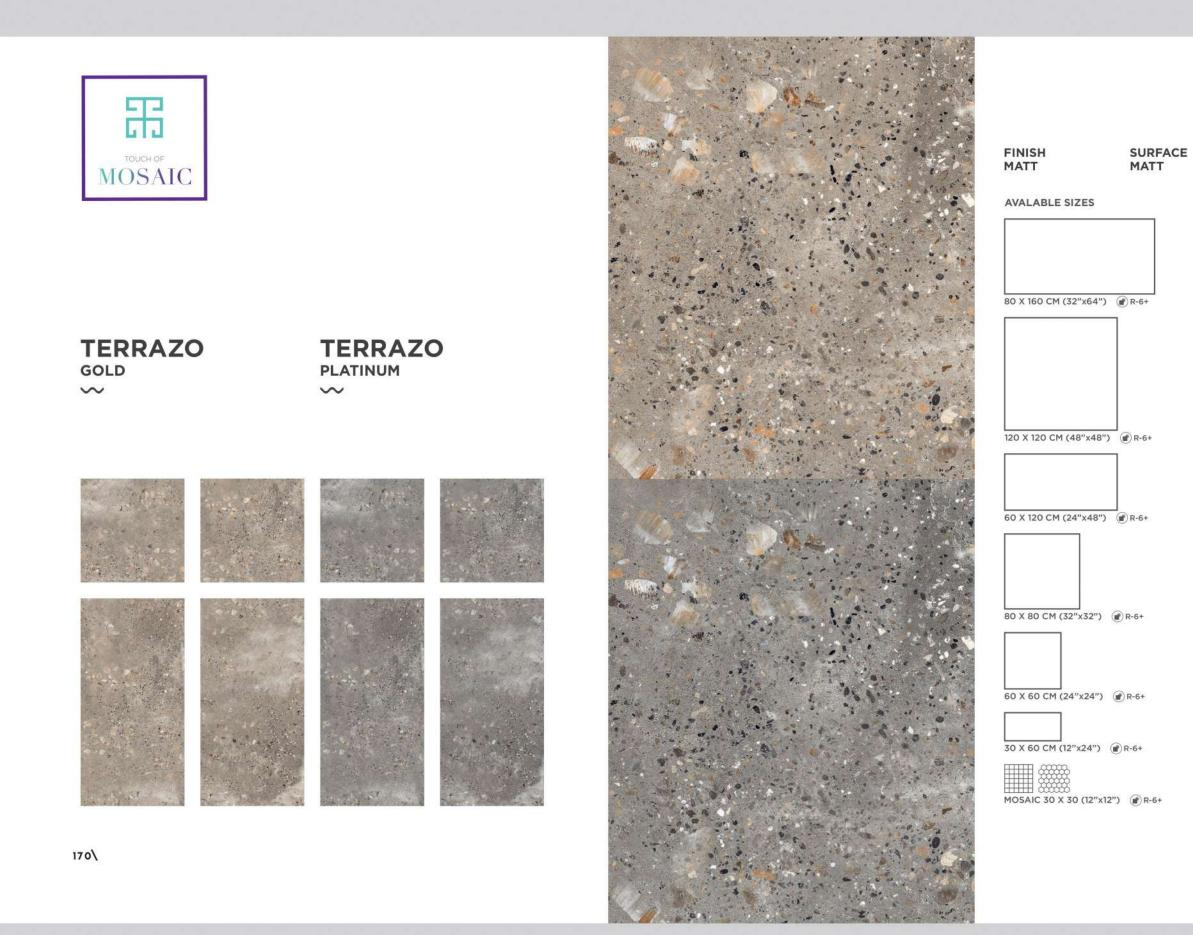







168











INISH IATT	SURFACE MATT
VALABLE SIZES	
0 X 160 CM (32"x64")	R-6+
20 X 120 CM (48"x48")	@ R-6+
0 X 120 CM (24"x48")	
0 X 120 CM (24 X48)	() K-0+
0 X 80 CM (32"x32"))R-6+
0 X 60 CM (24"x24")) R-6+
0 X 60 CM (12"x24") ()	












VICTORIA	VICTORIA	VICTORIA	VICTORIA
BEIGE	COPPER	GREY	GREY LIGHT
\sim	\sim	\sim	\sim









FINISH MATT	SURFACE MATT
AVALABLE SIZES	
80 X 160 CM (32"x64")	P-64
120 X 120 CM (48"x48")	
60 X 120 CM (24"x48")	
80 X 80 CM (32"x32") (€) R-6+
60 X 60 CM (24"x24")	€) R-6+
30 X 60 CM (12"x24")) R-6+
MOSAIC 30 X 30 (12"x12") 🕜 R-6+





WAVE	WAVE	WAVE	WAVE
BROWN	CREMA	NERO	GREY
\sim	\sim	\sim	\sim






FINISH MATT	SURFACE MATT
AVALABLE SIZES	
80 X 160 CM (32"x64")	R-6+
120 X 120 CM (48"x48")	€ R-6+
60 X 120 CM (24"x48") (60 X 120 CM (24"x48") (80 X 80 CM (32"x32") (60 X 60 CM (24"x24") (30 X 60 CM (12"x24") ()R-6+
MOSAIC 30 X 30 (12"x12")	@ R-6+






$\underset{\sim}{\text{NOVER WHITE}}$





NISH ARVING MATT	SURFACE MATT
ALABLE SIZES	
X 160 CM (32"x64")	@ R-6+
	1
X 120 CM (48"x48")	
X 120 CM (48" X48")	(() R -6+
X 120 CM (24"x48")	
X 80 CM (32"x32") (🕐 R-6+
X 60 CM (24"x24")	🕐 R-6+
X 60 CM (12"x24") (R-6+
SAIC 30 X 30 (12"x12"	") 🕡 R-6+









LAYLIN NATURAL

 \sim











ROSE WOOD

MAPPLE WOOD





NISH OOD	SURFACE MATT
ALABLE SIZES	
X 160 CM (32"x64")) R-6
X 120 CM (24"x48") @	R-6
X 60 CM (24"x24")	€ R-6+



STATUARIO INFERNO PLATINUM	STATUARIO FOSTA SILVER	STATUARIO MARQUINA GOLD	STATUARIO CARMA TAN	STATUARIO CASTLE	STATUARIO OXFORD SILVER	STATUARIO ALEX NATURAL	STATUARIO AMSTROM NATURAL
\sim	\sim	\sim	\sim	\sim	\sim	\sim	\sim







ONXY CRYSTAL GOLD	ONXY CRYSTAL SILVER	ONYX LAWA SILVER	ONYX CLITO NATUTAL	ONYX GREY	ONYX NOBLE GOLD	ONYX NOBLE SILVER	ONXY AMUR SILVER
\sim	\sim	\sim	\sim	\sim	\sim	\sim	\sim

|--|



STATUARIO NIL BLUE	STATUARIO ZENITH SILVER	STATUARIO DALLAS SILVER	STATUARIO EMPIRE NATURAL	CRACKLE BIANCO	STATUARIO LUNA SILVER	TEFKON NATURAL	STATUARIO MAXIM NATURAL
\sim	\sim	\sim	\sim	\sim	\sim	\sim	\sim







STATUARIO	STATUARIO	STATUARIO	STATUARIO
PEARL	SKY	SPIDER	VERSACE
SILVER	SILVER	SILVER	SILVER
\sim	\sim	\sim	\sim

STATUARIO	STATUARIO	ONYX	STATUARIO
VOLKAS	MORDEN	PERLA	ROME
\sim	\sim	\sim	MARGRET

- And	The second	35/5





AFTON	ALTIMO	ANTICA	ASTER	BAZEL	BRECCIA	CABANA	CABANA
COPPER	SILVER	BIANCO	ONYX	BEIGE	BROWN	GOLD	PLATINUM
\sim	\sim	\sim	\sim	\sim	\sim	\sim	\sim



	A Contraction of the second se



CINERA	DELICATE	DEVCI	DEVCI	DORATO	DORATO	DYNA	DYNA
BRONZE	DYNA	GOLD	SILVER	GOLD	PLATINUM	BLUE	GOLD
\sim	\sim	\sim	\sim	\sim	\sim	\sim	\sim







IMPERIAL	MARFIL	ONYX	PERSIAN	OCEAN	OCEAN	OCEAN	OCEAN
BRECCIA	CREMA	ITALIA	GOLD	GREY	ALMOND	IVORY	NERO
\sim	\sim	\sim	\sim	\sim	\sim	\sim	\sim







PISANO SILVER	STONZER GREY	TRAVERTINO IVORY	TRAVERTINO SMOKY	ARMANI CLARO COFFEE	ARMANI CLARO IVORY	ARMANI CLARO SMOKY LIGHT	ARMANI CLARO SMOKY
\sim	\sim	\sim	\sim	\sim	\sim	\sim	\sim








COBRA	AQUARIUM	ARIZONA	ARTIS	AZUL	BELLA	BLACK	BLACK
BLACK	BLUE	GOLD	GOLD	ROSTA	BROWN	FLURY	LINER
\sim	\sim	\sim	\sim	\sim	\sim	\sim	\sim







SILVER

 \sim


FRAPPUCCINO HIMALYA

NATURAL

 \sim

	BLOSUM	BRAZILLIAN	CLOUDY	COSMOS	COVELANO	ESTORIA
	BROWN	BLUE	BROWN	BLACK	BLACK	CHESTNUT
`	~	\sim	\sim	\sim	\sim	\sim







HUSAN	LOMEZ	MAJESTIC	MARTIN
BLUE	BROWN	BLACK	FALCON
\sim	\sim	\sim	\sim

MEGETA BLUE	MONTADA	NAJARAN GOLD	NEO MULTY	
\sim	\sim	\sim	\sim	












PERIS ARMANI MINT	PORTORO BLACK	QUARIYA BLACK	QUARNTIN ONYX GOLD	STONE BROWN
\sim	\sim	\sim	\sim	\sim

STONE BROWN	VALCONIC ASH	VALENTE MULTY	VANKO BLACK	
\sim	\sim	\sim	\sim	





FINISH SURFACE MATT MATT

BASALT	BASALT	BASALT	BASALT	DORATO	DORATO	DORATO	DORATO
RAVEN	FOSSIL	GOLD	CANYON	BEIGE	BROWN	GREY	GRISS
\sim							







FINISH SURFACE MATT MATT

SAND STONE GREY	SAND STONE NATURAL	TERRAZO IVORY	TERRAZO LIGHT	TERRAZO BEIGE	TERRAZZO DARK GREY	TERRAZZO GREY LIGHT	TERRAZZO GREY
\sim	\sim	\sim	\sim	\sim	\sim	\sim	\sim







A

LITE GOES

The 9 mm thickness results in a reduced weight per square matre, bringing significant advantages in terms of ease of working and handling.





EASY AS

50 miles

S MEANS GREEN

0

The chemical formulation of the body combined with the raw material dry compaction process produces a porcelain slab that is easy to cut and work with.

As the body contains a minimum of 40% high-quality raw materials recycled from other production processes, GEOMETRICA collection products quality for LEED internatio nal certification.

NEW DIMENSIONS

GEOMETRICA is ideal as both a flaor and wall covering in residential and commercial projects. The 9 mm thickness enables it to maintain accellent breaking strength inreal situations.

One of the aims of the GEOMETRICA project is to supply a hirtech ceramic material that is easy to use in very different sizes and applications. GEOMETRICA cames in a large selection of sizes, all rectified, ideal for uses ranging fram residential through to large-scale works in public and commercial spaces.


EVERYWHERE YOU LIKE

Taking account of the materials key qualities, including strength, thermal shock resistance, law thickness and ease of working, the GEOMETRICA large-size slabs extend the fields of use of parcelain. The GEOMETRICA collection has tever joint while giving enormous creative freedom to architects and interior designers, who appreciate the versatility of this erroratic surface without limits.

The combination of a body with high plasticity, thickness and dimensions makes for a highly elastic product that delivers consi-stently flawless results.



7





KITCHEN COUNTERTOP5

BATHROOM VANITY TOPS AND SHELVES INTERIOR FURNISHING AND DESIGN ELEMENTS

TECHNICAL FEATURES

\sim

CHARACTERISTIC	STANDARD AS PER GROUP ISO-13006/EN14411	MOSAIC VALUE	TEST METHOD
REGULATORY PROPERTIES			
Deviation in length & width	+ 0.5 %	+ 0.1 %	ISO-10545-2
Deviation in thickness	+ 5.0 %	+ 4.0 %	ISO-10545-2
Straightness in sides	+ 0.5 %	+ 0.1 %	ISO-10545-2
Rectangularity	+ 0.5 %	+ 0.1 %	ISO-10545-2
Surface flatness	+ 0.5 %	+ 0.2 %	ISO-10545-2
Surface quality	Min. 95% defect free	> 95%	ISO-10545-2
Glossiness	> 90 GU	> 92 GU	Gloss meter 60°
STRUCTURAL PROPERTIES			
Water absorption	< 0.50%	< 0.05%	ISO-10545-3
Apparent density	> 2.0 g/cc	> 2.20 g/cc	DIN 51082
MASSIVE MECHANICAL PROPERTIES			
Modulus of rupture	> 35 N/mm2	> 40 N/mm2	ISO-10545-4
Breaking strength	> 1300 N	> 1800 N	ISO-10545-4
Impact resistance (COR)	>0.55	>0.55	ISO-10545-5
SURFACE MECHANICAL PROPERTIES			
Surface abrasion resistance	Declared class	Class PEI 4 (2100 revolutions)	EN 154
Surface scratch hardness (Mohs scale)	5	5	EN 101
THERMO HYGROMRTRIC PROPERTIES			
Frost resistance	Test passed in accordance with test method	Pass	ISO-10545-12
Thermal shock resistance	Min. 10 cycle	Pass	ISO-10545-9
Moisture expansion	0.06mm/m	0.01mm/m	ISO-10545-10
Thermal expansion (COE)	Max. 9.0 x 10	Max. 6.5 x 10	ISO-10545-8
Crazing resistance	No damage	No damage	ISO-10545-11
CHEMICAL PROPERTIES			
Chemical resistance	No damage	No damage	ISO-10545-13
Stain resistance	Min. Class 3	Class 5	ISO-10545-14
SEFETY PROPERTIES			
Slip resistance (COF)	Declared value	> 0.40 dry, <0.40 wet	ISO-10545-17
Reaction to fire Class	A1 or A1 fl	Class A1 - A1 fl	N.A.
Anti Slip Mark (FOR MATT)	R9	R9	N.A



